

# Pampering You with Luxury and Comfort

Travel in comfort with enhanced support performance and arrive at your destination in top form.



NEW Elegant Theme Interior Design to enhance every your delightful journey.



Integrated Hybrid System Indicator Integrated information display which supports Eco driving and indicates regenerative charging. (2.5 HV Type Only)



E-Four HSD Excellent fuel economy from a luxurious 4WD. (2.5 HV Type Only)



Drive Control with EV Mode & Electronic Parking Brake

Eco-friendly drive mode with hybrid battery energy to drive vehicle using only the electric motor. (2.5 HV Type Only)

|   |                                     | ALPHARD                                |  |                           |           | VELLFIRE |
|---|-------------------------------------|--|--|---------------------------|-----------|----------|
| SPESIFIKASI/ SPECIFICATION                              | MODEL & TYPE                        | 3.5 Q                                  | 2.5 HV                                     | 2.5 G                     | 2.5 X     | 2.5 G    |
| DIMENSION & WEIGHT                                      |                                     |  |  |                           |           |          |
|   | Panjang/ Length mm                  | 4.945                                  |  |                           |           | 4.935    |
| Keseluruhan/Overall                                     | Lebar/ Width mm                     | 4.945 4.935<br>1.850                   |  |                           |           |          |
|   | Tinggi/ Height mm                   | 1.895                                  |  |                           |           |          |
| Jarak Poros Roda/ Wheelbαse                             |                                     |  | 3.000                                      |                           |           |          |
|   | Depan/ Front mm                     | 1.575                                  | 1.600                                      | J                         | 1.575     |          |
| Jarak Pijak/ Tread                                      | Belakang/ Rear mm                   | 1.600                                  | 1.625                                      |                           | 1.600     |          |
| Jarak Terendah/Ground Clear                             |                                     | 160                                    | 165  |                           | 160       |          |
| ENGINE  |                                     |  |  |                           |           |          |
| Tipe Mesin/ Engine Type                                 |                                     | 2GR-FKS                                | 2AR-FXE                                    |                           | 2AR-FE    |          |
| Battery Type  |                                     | -                                      | Nickel-metal Hydride                       |                           |           |          |
| No. of Cylinders & Arrangeme                            | ent cc                              | 6 Cylinders, V-type                    |  | 4 Cylinders, in-line type |           |          |
| Valve Mechanism   | cc                                  | 24-valve, DOHC, Chain Drive with VVT-i | 16-valve DOHC, Chain Drive with Dual VVT-i |                           |           |          |
| Isi Silinder/ Displacement                              | cc                                  | 3.456                                  | 2.494                                      |                           |           |          |
| Bore x Stroke mm  |                                     | 94,0 x 83,0                            |  | 90,0 x 98,0               |           |          |
| Rasio Kompresi/ Compression                             | lasio Kompresi/ Compression Ratio   |  | 12,5:1                                     | 10,4:1                    |           |          |
| Engine Power  | ps/rpm                              | 300/6.200                              | 152/5.700                                  |                           | -0-10     |          |
| Motor Power   | ps/rpm                              | 300/0.200                              | Front: 143 ; Rear: 68                      |                           | 180/6.000 |          |
| Engine Torque   | kgm/rpm                             | 36,8 / 4.700                           | 21,0/4.400-4.800                           | 22.0/4.100                |           |          |
| Engine Torque   | kgm/rpm                             | 30,0 / 4./00                           | Front: 27,5 ; Rear: 14,2                   | 23,9/4.100                |           |          |
| Motor Power  Motor Torque                               | Front Motor ps                      | -                                      | 143  |                           |           |          |
|   | Rear Motor ps                       |  | 68   |                           |           |          |
|   | Front Motor kgm                     |  | 27.5                                       |                           |           |          |
|   | Rear Motor kgm                      |  | 14.2                                       |                           |           |          |
| Fuel  |                                     | Unleaded Gasoline                      |  |                           |           |          |
| Sistem Bahan Bakar/ Fuel System                         |                                     | Electronic Fuel Injection (EFI)        |  |                           |           |          |
| Kapasitas Tangki/ Fuel Tank Capacity ltr                |                                     | 75                                     | 65   |                           | 75        |          |
| CHASIS AND DRIVE TRAIN                                  |                                     |  |  |                           |           |          |
| Drivetrain Type   |                                     | FF-2 WD                                | Electric - 4 WD (E-Four)                   |                           | FF-2 WD   |          |
| Transmisi/ Transmission  Perbandingan Gigi / Gear Ratio |                                     | 8 Speed A/T                            | CVT with Rear Shaft                        |                           | CVT       |          |
|   | 1st                                 | 5,519                                  |  |                           |           |          |
|   | 2nd                                 | 3,184<br>2,050                         |  |                           |           |          |
|   | 3 <sup>rd</sup><br>4 <sup>th</sup>  | 2,050<br>1,491                         |  |                           |           |          |
|   | 4 <sup>tri</sup><br>5th             | 1,491                                  |  |                           |           |          |
|   | 5 <sup>tri</sup><br>6 <sup>th</sup> | 1,234                                  |  |                           |           |          |
|   | 7 <sup>th</sup>                     | 0.800                                  |  |                           |           |          |
|   | 8th                                 | 0,673                                  |  |                           |           |          |
|   | Reverse                             | 4,220                                  |  |                           | 1,751     |          |
|   | Final Drive                         | 3,003                                  | Front: 3,542, Rear: 6,859                  |                           | 5,791     |          |
| Sistem Kemudi/ Steering System                          |                                     | 3,003                                  | 3,342, 11041. 0,033                        | Rack and Pinion with EPS  | 375.      |          |
| Suspensi/ Suspension                                    | Depan/ Front                        | MacPherson Strut                       |  |                           |           |          |
|   | Belakang/ Rear                      | Double Wishbone                        |  |                           |           |          |
| Stabilizer  |                                     | with Torsion Bar (Front & Rear)        |  |                           |           |          |
| Brake   | Depan/ Front                        | Ventilated Disc                        |  |                           |           |          |
|   | Belakang/ Rear                      |  |  |                           |           |          |
| Rear Drive Shaft  |                                     | w/o                                    | with                                       | w/o                       |           |          |
| Alloy Wheel   |                                     | 18 Inch Wheel                          | 17 Inch Wheel                              | 18 Inch Wheel             |           |          |
| Ukuran Ban/ Tire Size                                   |                                     | 235/50R18                              | 225/60R17                                  | 235/50R18                 |           |          |

- PT Toyota-Astra Motor reserves the right to alter any details of specifications and equipments without prior notice.
   Details and specifications may differ from the picture shown, depending on models.
   For more update and detailed informations, please contact your nearest Toyota Authorized Dealership.



NEW VELLFIRE

























Toyota didukung oleh sales outlet dan layanan purna jual (service & spare parts) yang tersebar di seluruh dunia dan selalu siap melayani Anda. Untuk mengetahui dealer Toyota terdekat di kota Anda, hubungi Toyota Customer Care atau akses website.

















# NEW Black Theme Interior Design to enhance every your delightful journey

# A First Class Uncompromised Comfort with Luxury and Magnificent Interior Details

Executive lounge with spacious environment and flexible seating arrangements will enhance all your journey with luxurious feeling.

# NEWVELLFIRE

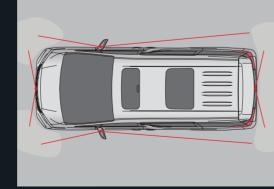
### **ELEGANCE WITH A SPORTY APPEAL**

Excitement and satisfaction with new approach that exhilarating feeling of luxury.



**Multi Information Display** That provide every information about your car. (All Type)





**Surround Monitor** Deliver 360 degree view from 4 cameras (front, left, right, rear) guides you during parking condition and tight road condition. (2.5 HV, 2.5 G & 3.5 Q Types)



Foldable Center Table Let you put all your glass or belonging easily. (2.5 HV, 2.5 X & 2.5 G Types)



Seat Arrangement unrivalled comfort with flexible seat arrangements and third row that create more personal space for every passengers.

Power Backdoor (2.5 HV, 2.5 G & 3.5 Q Types)



Spacious Luggage





# Indulge Yourself with Integrated Majestic Audio System

A high class and majestic entertainment
with fascinating audio experience
that accompany you with Toyota Navigation
System and Premium Sound.



JBL<sup>™</sup> Audio Head Unit
A luxury entertainment system with touch screen,
DVD player, and Toyota Navigation.
(3.5 Q Type)




Rear Seat Entertainment
9-inch LCD Monitor with
Blu-ray Player & SD Card Reader
That enhance every magnificent journey
with premium speaker.
(3.5 Q Type)

# Majestic Peace of Mind

The seven airbags ensure the safety of all passengers, enduring impacts to the maximum safety giving each and every individual a comfort ride.





Color Ceiling Illumination
With 16 different colors that suits your mood.
(2.5 HV, 2.5 G & 3.5 Q Types)



Sunshade
Sunshade at 2<sup>nd</sup> & 3<sup>rd</sup> row (4 windows)
keep the royal journey feels comfort,
safety and private.
(2.5 HV, 2.5 G & 3.5 Q Types)



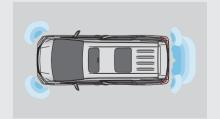
Control Panel on Second-row
Captain Seats with A/C & Heater
Helps you to adjust seatbacks and footrest.
(3.5 Q Type)



Blind Spot Monitoring (2.5 HV, 2.5 G & 3.5 Q Types)



Digital Rear View Mirror



Clearance & Back Sonars